Leicester, Leicestershire & Rutland's Living Well with Dementia Strategy 2019-2022

1. Introduction

Supporting and helping those living with dementia and their carers remains a priority for Leicester, Leicester shire and Rutland's (LLR) health and social care organisations.

Our Strategy sets out the Leicester, Leicestershire and Rutland ambition to support people to live well with dementia. It reflects the national strategic direction outlined in The Prime Minister's Challenge on Dementia which details ambitious reforms to be achieved by 2020. The Strategy is **informed by** what people have told us about their experiences either as a person living with dementia or as a carer and is written **for** those people; specifically those with memory concerns, those with a dementia diagnosis, their families and carers and the organisations supporting them.

Leicester, Leicester and Rutland's Living Well with Dementia Strategy 2019-2022 has been developed in partnership between local health, social care and voluntary sector organisations.

An important focus of our strategy is to move towards delivery of personalised and integrated care. We have used the NHS England Well Pathway for <u>Dementia</u> to give us a framework that puts the individual and their carer at the centre of service development and implementation across health and social care.

As a partnership, we are committed to minimising the impact of dementia whilst transforming dementia care and support within the communities of Leicester City, Leicestershire and Rutland, not only for the person with dementia but also for the individuals who care for someone with dementia.

We want the well-being and quality of life for every person with dementia to be uppermost in the minds of our health and social care professionals.

https://www.england.nhs.uk/mentalhealth/wp-content/uploads/sites/29/2016/03/dementia-well-pathway.pdf

2. What is dementia?

Dementia describes a set of symptoms that include loss of concentration and memory problems, mood and behaviour changes and problems with communicating and reasoning. These symptoms occur when the brain is damaged by certain diseases, such as Alzheimer's disease, a series of small strokes or other neurological conditions such as Parkinson's disease'

'Prime Minister's Challenge on Dementia 2020'

All types of dementia are progressive. The way that people experience dementia will depend on a variety of factors therefore the progression of the condition will be different.

People of any age can receive a dementia diagnosis but it is more common in those over the age of 65. Early onset dementia refers to younger people with dementia whose symptoms commence before the age of 65. Younger people with dementia often face different issues to those experienced by older people.

No two people with dementia are the same and therefore the symptoms each person experiences will also differ.

Further information about the different types of dementia can be found at:

3. Vision, Guiding Principles and Aim

This strategy has been guided by principles developed by NHS England in their transformation framework; this 'Well Pathway for Dementia' is based on NICE guidelines, the Organisation for Economic Co-operation and Development framework for Dementia and the Dementia I-statements from The National Dementia Declaration.

Our vision is that Leicestershire, Leicester and Rutland are all places where people can live well with dementia through the following guiding principles:

Preventing Well

Diagnosing Well

Supporting Well

Living Well Dying Well

We aim to create a health and social care system that works together so that every person with dementia, their carers and families have access to and receive compassionate care and support not only prior to diagnosis but post-diagnosis and through to end of life.

4. National Context and Background

There are a number of national drivers that shape and influence the way the UK should tackle dementia as a condition.

Prime Ministers Challenge on Dementia 2020

In February 2015, the Department of Health published a document detailing why dementia remains a priority and outlining the challenges the UK continues to face in relation to dementia.

The priorities identified within this are:

- 1) To improve health and care
- 2) To promote awareness and understanding
- 3) Research

Legislation

Care Act 2014

Equality Act 2010



Context

Living Well <u>with</u> Dementia 2009

Dementia 2015

NHS & Adult Social Care Outcomes Frameworks

Fix Dementia <u>Care</u> 2016


National Picture

There are currently 850,000 people living with dementia in the UK. 42,325 of these have early onset dementia. The number of people with dementia is forecast to increase to 1,142.677 by 2025 – an increase of 40%.

1 in every 14 of the population over 65 years

has dementia

It is estimated that 1 in 3 people in the UK will care for someone with dementia in their lifetime



1 in 3 people who die over the age of 65 years have dementia. Dementia now accounts for 11.6% of all recorded deaths in the UK In the UK 61% of people with dementia are female and 39% are male. There are a higher proportion of women with dementia as women tend to live longer, however, this does reverse when considering the data for people with early-onset dementia.

Gender

Male

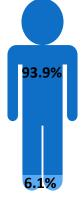
39%


61%

Female

It is estimated that there are 11,392 people from black and minority ethnic (BME) communities who have dementia in the UK. 6.1% of all those are early onset, compared with only 2.2% for the UK population as a whole, reflecting the younger age profile of BME communities.

Ethnicity



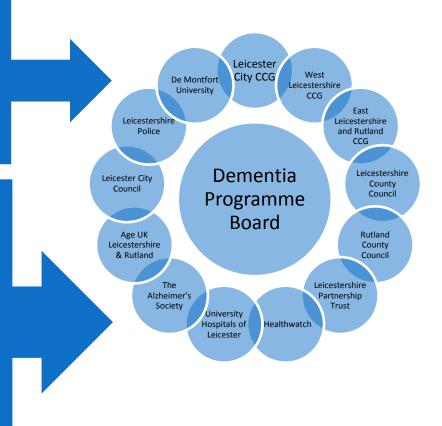


5. Local Context and Background

Better Care Together (BCT) is the programme of work that plans to transform the health and social care system. The Sustainability and Transformation Partnership (STP) in LLR derived from this programme and is developing proposals across a variety of health and social care areas, to enable us to plan and be responsive to the needs of the whole population. The dementia work stream has established a programme board with membership across partnership organisations and linked to the wider STP programme.

The Dementia Programme
Board has written this
strategy and high level
delivery plan. The multi
agency partnership works
to ensure that
interdependencies are
identified.

Funding in relation to dementia is not directly addressed within this strategy however, the financial position cannot be ignored therefore the available resources for each organisation will be reflected in individual organisational plans that will be developed by partners setting out their role in the delivery of the strategy.



The key local policy documents that influence the delivery of the Strategy



Leicestershire County Council Adult Social Care Strategy 2016-2020

Leicester City Council – Adult Social Care: Strategic Commissioning Strategy 2015-2019

Rutland County Council – The Future of Adult Social Care in Rutland

2015 - 2020

Clinical Commissioning Group Operational Plans 2016-2017

University Hospitals of Leicester NHS Trust Dementia Strategy 2016-2019

Local Picture

The dementia diagnosis indicator compares the number of people thought to have dementia with the number of people diagnosed with dementia. The target set by NHS England is for at least two thirds of people with dementia to be diagnosed, 67%. The national prevalence of dementia is 1.3% of the entire UK population equating to approximately 850,000 individuals.

Local NHS Diagnosis Rates

West Leicestershire 73%

Leicester City 87%

East Leicestershire & Rutland 67%

November 2017

Leicestershire

- 9642 individuals living with dementia
- 9548 of these are 65 years or over
- The total population of people aged 65 years or over is 139,400 which equates to 6.78% of this cohort of the population living with dementia

Leicester

- 3026 individuals living with dementia
- 2951 of these are 65 years or over
- The total population of people aged 65 years or over is 41,700 which equates to 7.07% of this cohort of the population living with dementia

Rutland

- 704 individuals living with dementia
- 694 of these are 65 years or over
- The total population of people aged 65 years or over is 9,500 which equates to 7.3% of this cohort of the population living with dementia

6. Achievements of the Previous LLR Strategy 2011 – 2014

GP's have been supported to understand and promote key preventative messages as well as developing health checks and a dementia friendly GP toolkit

Engagement with people living with dementia and their carers has been undertaken across the area to understand their experiences of the health and social care system to inform future work

All CCG areas are meeting the 67% national target in relation to diagnosis rates and appropriate referrals are being made to memory assessment clinics, underpinned by a shared care agreement.

The memory pathway is well embedded across the area with good connections form primary care, memory clinics, post diagnostic support services, social care.

A new community and hospital based Dementia Support Service has been commissioned across Leicester and Leicestershire, with a single point of access for people with dementia, carers and professionals

Rutland has a fully integrated personalised approach to dementia support, including an Admiral nurse who has specialist dementia nursing expertise

Contract monitoring was undertaken by all commissioners and aimed to ensure that people with dementia were cared for and supported well.

Carers are supported through specific services, including advice, information, training and respite.

6. Achievements of the Previous LLR Strategy 2011 – 2014

Voluntary and Community Sector organisations offer training programmes for people with dementia and carers. NHS and social care organisations offer staff training programmes.

Advocacy services and Deprivation of Liberty Safeguards services are in place to give people with dementia a voice.

Assistive technology solutions are widely offered to people living with dementia and carers.

Strong links have been made with the local Dementia Action Alliance social movement to recruit dementia friends and work towards creating more dementia friendly communities.

A variety of social opportunities such as activity groups, memory cafes, befriending is available to support people and carers to live well with dementia

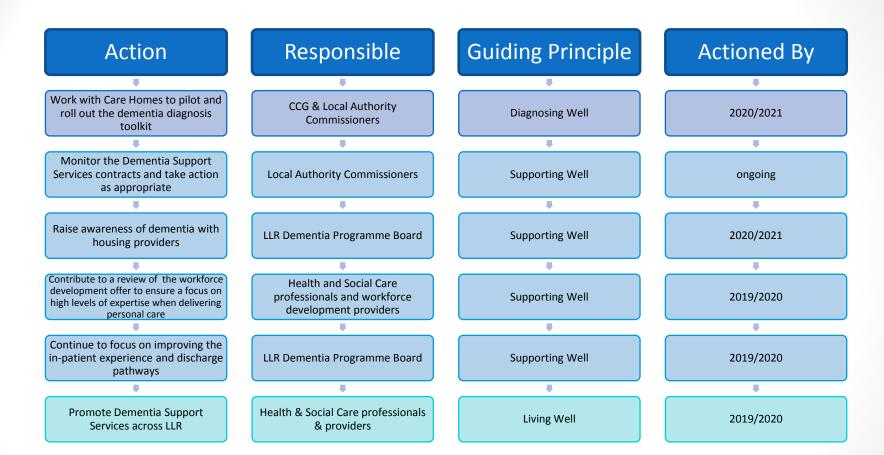
Advice and information is available throughout the memory pathway

7. LLR Dementia Strategy Delivery Plan 2019 - 2022

This delivery plan will be refreshed on an annual basis to ensure its relevance. Actions have been agreed as a result of engagement with stakeholders and feedback from public consultation. Each member of the LLR Dementia Programme Board will reflect these delivery actions in their own organisational plans and the needs of under-represented groups will be considered in all of the actions listed below.



7. LLR Dementia Strategy Delivery Plan



7. LLR Dementia Strategy Delivery Plan

Guiding Principle Action Responsible **Actioned By** Support the work to improve residential provision for people with **CCG & Local Authority Commissioners** Living Well 2019/2020 complex dementia Support the Dementia Action Alliance to develop more dementia friendly LLR Dementia Programme Board Living Well 2019/2020 communities Develop routine engagement processes with people living with dementia and LLR Dementia Programme Board Living Well 2019/2020 carers to inform our work ₽ Review the dementia information offer to LLR Dementia Programme Board 2020/2021 ensure it covers a range of topics, Living Well including accommodation options Review the current care and support Health & Social Care professionals & standards used across LLR and agree 2020/2021 Living Well providers a common set Work with care homes and other Health and Social Care professionals providers to develop training and support 2020/2021 Living Well to manage crises and work with and providers reablement principles. Make stronger links with STP End of Dying Well LLR Dementia Programme Board 2019/2021 Life work-stream

This page is intentionally left blank